

Cleaved-COL3A1 (G1221) rabbit pAb

Cat No.: ES1035

For research use only

Overview

Product Name Cleaved-COL3A1 (G1221) rabbit pAb

Host species Rabbit
Applications ELISA

Species Cross-Reactivity Human; Rat; Mouse;

Recommended dilutions ELISA: 1/10000. Not yet tested in other applications.

Immunogen The antiserum was produced against synthesized

peptide derived from human Collagen III alpha1. AA

range:1172-1221

Specificity Cleaved-COL3A1 (G1221) Polyclonal Antibody

detects endogenous levels of fragment of activated COL3A1 protein resulting from cleavage adjacent to

G1221.

Formulation Liquid in PBS containing 50% glycerol, 0.5% BSA and

0.02% sodium azide.

Storage Store at -20°C. Avoid repeated freeze-thaw cycles.

Protein Name Collagen alpha-1(III) chain

Gene Name COL3A1

Cellular localizationSecreted, extracellular space, extracellular matrix .PurificationThe antibody was affinity-purified from rabbit

antiserum by affinity-chromatography using

epitope-specific immunogen.

Clonality Polyclonal
Concentration 1 mg/ml
Observed band 95kD
Human Gene ID 1281
Human Swiss-Prot Number P02461

Alternative Names COL3A1; Collagen alpha-1(III) chain

Background collagen type III alpha 1 chain(COL3A1) Homo

sapiens This gene encodes the pro-alpha1 chains of type III collagen, a fibrillar collagen that is found in extensible connective tissues such as skin, lung, uterus, intestine and the vascular system, frequently in association with type I collagen.

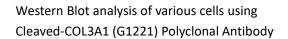



+86-27-59760950 ELKbio@ELKbiotech.com

www.elkbiotech.com



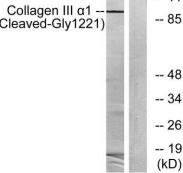
Mutations in this gene are associated with Ehlers-Danlos syndrome types IV, and with aortic and arterial aneurysms. Two transcripts, resulting from the use of alternate polyadenylation signals, have been identified for this gene. [provided by R. Dalgleish, Feb 2008],





-- 117 Collagen III α1 --(Cleaved-Gly1221) -- 85

Western blot analysis of lysates from A549 cells, treated with etoposide 25uM 24h, using Collagen III alpha1 (Cleaved-Gly1221) Antibody. The lane on the right is blocked with the synthesized peptide.



+86-27-59760950