

Cleaved-COL1A2 (G1102) rabbit pAb

Cat No.:ES1034

For research use only

Overview

Product Name Cleaved-COL1A2 (G1102) rabbit pAb

Host species Rabbit
Applications WB;ELISA

Species Cross-Reactivity Human; Rat; Mouse;

Recommended dilutions Western Blot: 1/500 - 1/2000. ELISA: 1/10000. Not

yet tested in other applications.

Immunogen The antiserum was produced against synthesized

peptide derived from human Collagen I alpha2. AA

range:1053-1102

Specificity Cleaved-COL1A2 (G1102) Polyclonal Antibody

detects endogenous levels of fragment of activated COL1A2 protein resulting from cleavage adjacent to

G1102.

Formulation Liquid in PBS containing 50% glycerol, 0.5% BSA and

0.02% sodium azide.

Storage Store at -20°C. Avoid repeated freeze-thaw cycles.

Protein Name Collagen alpha-2(I) chain

Gene Name COL1A2

Cellular localization Secreted, extracellular space, extracellular matrix .

Purification The antibody was affinity-purified from rabbit

antiserum by affinity-chromatography using

epitope-specific immunogen.

Clonality Polyclonal
Concentration 1 mg/ml
Observed band 92kD
Human Gene ID 1278
Human Swiss-Prot Number P08123

Alternative Names COL1A2; Collagen alpha-2(I) chain; Alpha-2 type I

collagen

Background This gene encodes the pro-alpha2 chain of type I

collagen whose triple helix comprises two alpha1

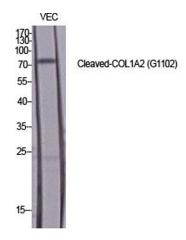
chains and one alpha2 chain. Type I is a

fibril-forming collagen found in most connective

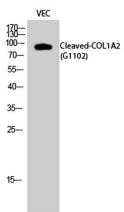




tissues and is abundant in bone, cornea, dermis and tendon. Mutations in this gene are associated with osteogenesis imperfecta types I-IV, Ehlers-Danlos syndrome type VIIB, recessive Ehlers-Danlos syndrome Classical type, idiopathic osteoporosis, and atypical Marfan syndrome. Symptoms associated with mutations in this gene, however, tend to be less severe than mutations in the gene for the alpha1 chain of type I collagen (COL1A1) reflecting the different role of alpha2 chains in matrix integrity. Three transcripts, resulting from the use of alternate polyadenylation signals, have been identified for this gene. [provided by R. Dalgleish, Feb 2008],



Western Blot analysis of various cells using Cleaved-COL1A2 (G1102) Polyclonal Antibody diluted at 1:1000

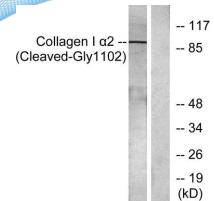


+86-27-59760950

Western Blot analysis of VEC cells using Cleaved-COL1A2 (G1102) Polyclonal Antibody diluted at 1:1000







Western blot analysis of lysates from Jurkat cells, treated with etoposide 25uM 24h, using Collagen I alpha2 (Cleaved-Gly1102) Antibody. The lane on the right is blocked with the synthesized peptide.



+86-27-59760950